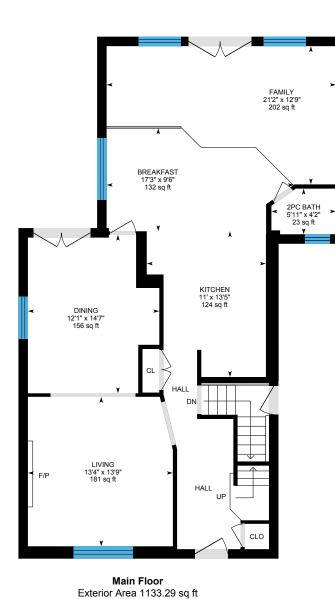
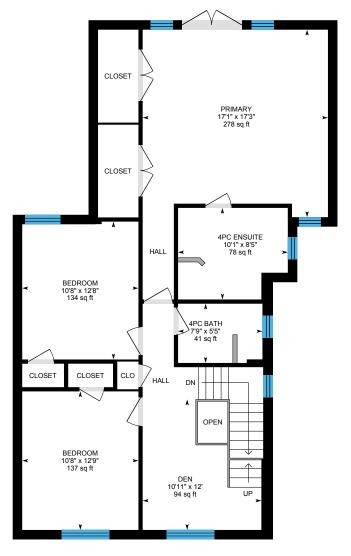
## 238 SHELDRAKE BOULEVARD



TOTAL 2683.96 SQ FT

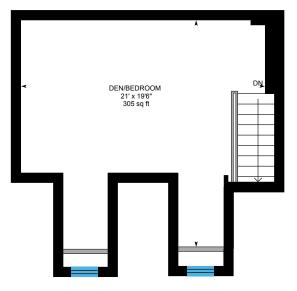


2nd Floor Exterior Area 1133.08 sq ft

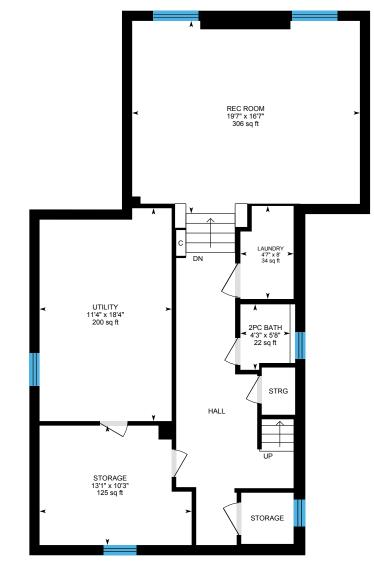


GREAT CARE AND EQUIPMENT IS USED TO GENERATE DIMENSIONS, LAYOUTS AND DETAILS BUT THEY ARE ALL APPROXIMATE AND NOT 100%. BUYERS SHOULD VERIFY THEIR OWN MEASUREMENTS AND LAYOUTS. THESE PLANS ARE FOR DEMONSTRATION PURPOSES ONLY. POWERED BY

## 238 SHELDRAKE BOULEVARD



**3rd Floor** Exterior Area 417.41 sq ft



Basement (Below Grade) Exterior Area 1062.20 sq ft



GREAT CARE AND EQUIPMENT IS USED TO GENERATE DIMENSIONS, LAYOUTS AND DETAILS BUT THEY ARE ALL APPROXIMATE AND NOT 100%. BUYERS SHOULD VERIFY THEIR OWN MEASUREMENTS AND LAYOUTS. THESE PLANS ARE FOR DEMONSTRATION PURPOSES ONLY. POWERED BY